





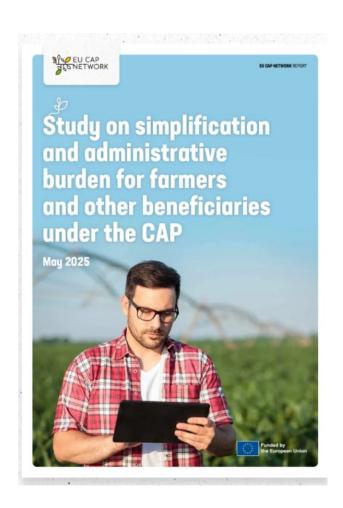
EU CAP Network – Innovation and knowledge exchange including EIP-AGRI Updates June 2025

Hugo Almeida Company C

Subgroup on Innovation and Knowledge exchange (SolKE) | 5 June 2025



Study on simplification and administrative burden for farmers and other beneficiaries under the CAP



Administrative burden emerged as a concern for many OGs.

Administrative burden varies based on OGs diverse structures, team sizes and project scopes.

EIP OGs reported perceived lack of support from authorities - support provided by MAs and innovation support services to the OGs during the preparation and application stages is crucial to achievement of good project results.



EIP-OGs main sources of burden - burdensome reporting on the justification of costs incurred by the project

Numerous and detailed information (e.g. action plans, budgets, timelines, indicators, communication plans) required by the administrations

Documents and evidence collection: detailed information, proofs, notarial deeds, cost calculation and justification and personnel costs

In some cases, the above are aggravated by paper-based procedures or non-functioning online tools.





long payment times

EIP-OGs – other sources of complexity

reduced use of simplification tools.	such as SCOs -	Stakeholders ask for	a larger application	of SCO

difficulty in providing co-financing

lack of flexibility related to project modifications

complexity in demonstrating innovative features

dissemination actions

barriers to cooperation due to the nature of projects, including resource constraints, limited administrative capacity and difficulties in networking and cooperation/coordination.



Main reasons for not using external advice

- > sufficient internal expertise and collaboration within networks, which provide the necessary knowledge and support;
- high costs /lack of funding
- efficiency concerns, as onboarding external consultants can be timeconsuming;
- limited availability of specialised external resources.





Horizontal solutions for simplification suggested

- 1. Improved digital tools and systems, integration and interoperability;
- 2. Clarity, simplicity and flexibility in rules and conditions;
- 3. Simplification of procedures and reporting;
- 4. Enhanced advisory and support services:
 - > Expanding free advisory services tailored to different farm sizes and needs.
 - > Strengthening regional advisory networks for hands-on support.
 - ➤ Using trusted, independent advisors for personalised and actionable advice.

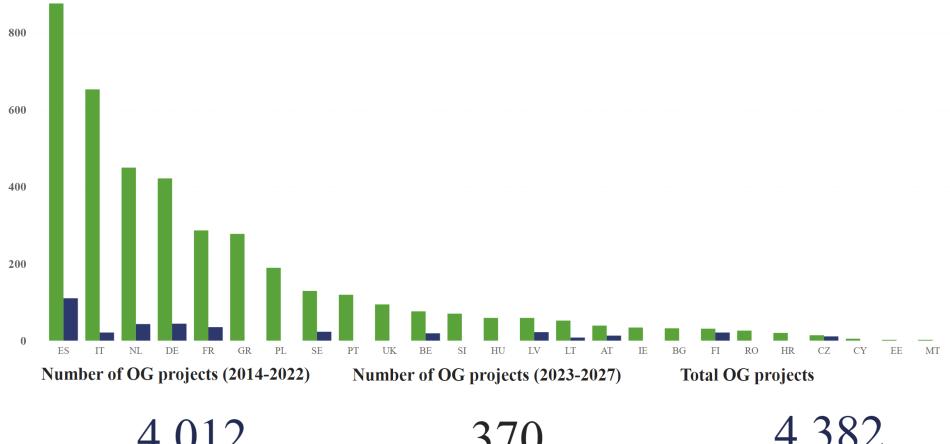
Study also highlighted the need for better sharing of information on experiences and good practices across EU countries.





OG project - state of play

Number of OG projects per Member State (both periods)



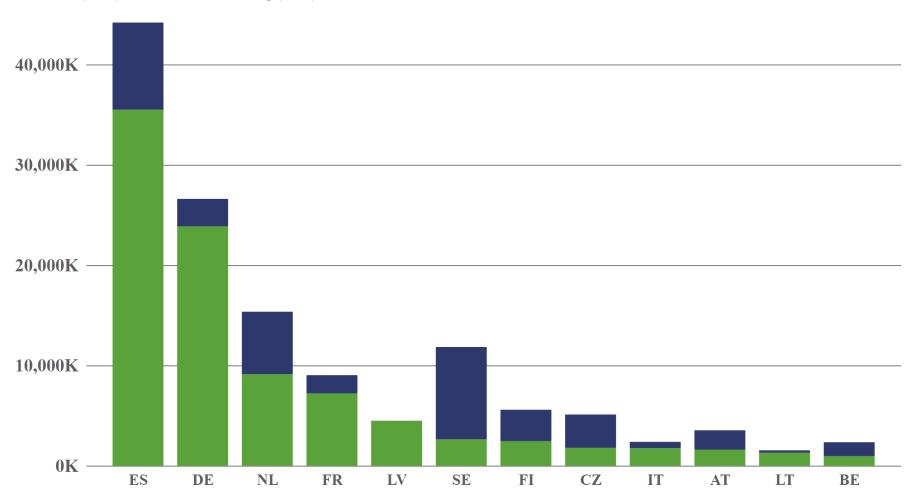
4,382



OG project – budget per MS

Budget per MS (2023-2027)

● EAFRD (EUR) ● National co-financing (EUR)





EU CAP Network cross-visits - May 2025

Cross-visit 'Monitoring animal welfare'

Bologna, Italy | 08 – 09 May 2025

- > 26 participants
- > 14 EIP-AGRI OGs
- > 7 countries



Cross-visit 'Honeybees and other pollinators'

Cluj-Napoca, Romania | 07 – 08 May 2025

- > 22 participants
- > 9 EIP-AGRI OGs
- > 8 countries



Cross-visit 'Irrigation - optimising water use practices in annual (and perennial) crops'

Thessaloniki, Greece | 07 – 08 May 2025

- > 19 participants
- > 12 EIP-AGRI OGs
- > 8 countries





Recent publications

- <u>Brochure: Funding opportunities under Horizon Europe Calls</u> 2025
- Factsheet: Turning ideas into reality: EU innovation funding opportunities for farmers and foresters
- Agrinnovation magazine Issue 11
- Press article: An apple a day keeps climate change away
- Press article: Bridging local solutions and market potential in the forestry bioeconomy
- Report: Research needs from practice 2023
- Video: EIP-AGRI Challenge: Robotics and artificial intelligence in farming and forestry











